

BNL-101961-2014-TECH AD/RHIC/49;BNL-101961-2013-IR

Disassociation of Electrons From Partially Stripped Ion Beams Due to Strong Magnetic Fields

S. Tepikian

March 1989

Collider Accelerator Department Brookhaven National Laboratory

U.S. Department of Energy

USDOE Office of Science (SC)

Notice: This technical note has been authored by employees of Brookhaven Science Associates, LLC under Contract No.DE-AC02-76CH00016 with the U.S. Department of Energy. The publisher by accepting the technical note for publication acknowledges that the United States Government retains a non-exclusive, paid-up, irrevocable, world-wide license to publish or reproduce the published form of this technical note, or allow others to do so, for United States Government purposes.

DISCLAIMER

This report was prepared as an account of work sponsored by an agency of the United States Government. Neither the United States Government nor any agency thereof, nor any of their employees, nor any of their contractors, subcontractors, or their employees, makes any warranty, express or implied, or assumes any legal liability or responsibility for the accuracy, completeness, or any third party's use or the results of such use of any information, apparatus, product, or process disclosed, or represents that its use would not infringe privately owned rights. Reference herein to any specific commercial product, process, or service by trade name, trademark, manufacturer, or otherwise, does not necessarily constitute or imply its endorsement, recommendation, or favoring by the United States Government or any agency thereof or its contractors or subcontractors. The views and opinions of authors expressed herein do not necessarily state or reflect those of the United States Government or any agency thereof.

Accelerator Development Department BROOKHAVEN NATIONAL LABORATORY Associated Universities, Inc. Upton, New York 11973

RHIC TECHNICAL NOTE NO. 49

DISASSOCIATION OF ELECTRONS FROM PARTIALLY STRIPPED

ION BEAMS DUE TO STRONG MAGNETIC FIELDS

S. Tepikian and S.Y. Lee

3/20/89

.

DISASSOCIATION OF ELECTRONS FROM PARTIALLY STRIPPED ION BEAMS DUE TO STRONG MAGNETIC FIELDS*

S. Tepikian and S.Y. Lee Brookhaven National Laboratory Upton, New York 11973

Abstract

We study the probability of disassociating an electron from partially stripped ions in the AGS. Our calculation indicates that the probability for electron disassociation due to the strong external magnetic field in the AGS is very small for tightly bounded electrons. Two methods are used to estimate this effect: a onedimensional JWKB method; an energy density approximation. Both methods yield a consistent picture to support the idea of accelerating the partially stripped ions in the AGS, which requires some upgrade in the vacuum pressure due to other processes such as electron capture and ionization.

Introduction

Recently,¹ a new scenario for the heavy ion operation in the Booster – AGS – RHIC has been proposed, where partially stripped ions will be accelerated in the AGS. The advantage of this scenario is that the heavy ion operation in the RHIC would be less source limited in the Tandem and the space charge limit in the Booster is also increased. The scenario can also eliminate the need of h=1 r.f. system in the Booster. The disadvantage of this scenario is that the partially stripped ion has to be accelerated in the AGS.

Acceleration of partially stripped ions would encounter several problems. Rhoades-Brown¹ has analyzed the effect of the electron capture and electron stripping due to the vacuum pressure of the AGS. It is known also that when partially stripped ions are moving in strong electromagnetic fields, the atomic structure is distorted and an electron may be removed. We investigate the possibility of electron removal by these strong fields.

Barrier Penetration

The partially stripped heavy ion beam (where each ion is assumed to have only two electrons) in an accelerator, moving with the velocity $c\beta$ along the beam pipe, experiences a transverse magnetic guide field. Both electrons are bound to the nucleus. The binding energy for a single electron is given below²

$$E_{BIND} = \mu c^{2} \left[\left(1 + \frac{\alpha^{2} \left(Z - \frac{5}{16} \right)^{2}}{\left[s + \sqrt{\left(\ell + \frac{1}{2} \right)^{2} - \alpha^{2} \left(Z - \frac{5}{16} \right)^{2} + \frac{1}{2} \right]^{2}} \right]^{1/2} - 1 \right]$$

where Z, the charge number of the nucleus, is effectively reduced by 5/16 to take into account the electron-electron repulsive force,³ μ is the reduced mass, c is the speed of light, α is the fine structure constant and s and ℓ are spin and orbital angular momentum quantum numbers respectively. Figure 1 plots E_{BIND} versus Z for an ion with two ground state electrons.

The E_{BIND} is defined in the center of mass frame of the ion. For consistency we transform the magnetic guide field, $B = -B_z^2$, of the accelerator to the center of mass frame as⁴

$$E_{CM} = -\gamma\beta B_Z \hat{z}$$
$$B_{CM} = -\gamma\beta B_Z \hat{z}$$

where, B_Z is the strength of the guide field, \hat{x} , \hat{s} and \hat{z} are mutually perpendicular unit vectors in the local coordinate system and the ion is moving in the \hat{s} direction.

The magnetic field (B_{CM}) will induce the strong Zeeman effect of eliminating the magnetic splitting, while the electric field (E_{CM}) will induce the Stark effect, atomic polarization and even electron stripping. At relativistic energy, these two effects add up coherently. Thus, the total potential energy seen by an electron is given by

$$U_e = e\gamma\beta(1+\beta)B_Z x - \frac{e^2Z}{|x|} - E_{BIND}$$

where e is the electric charge and x is the distance the electron is from the nucleus. When $U_e>0$, the electron can be unstable and removed from the ion. Figure 2 shows a graph of U_e versus x where we notice that there is a barrier in region II. If an electron can penetrate this barrier then it can be removed from the ion. We estimate transmission through the barrier with⁵

$$T = \exp\left\{-\frac{2}{\hbar}\int_{x_1}^{x_2}\sqrt{2\mu U_e(x)} dx\right\}$$

where

$$x_1 = \frac{E_{BIND} - \sqrt{E_{BIND}^2 - 4e^3\gamma\beta(1+\beta)B_zZ}}{2e\gamma\beta B_z}$$
$$x_2 = \frac{E_{BIND} + \sqrt{E_{BIND}^2 - 4e^3\gamma\beta(1+\beta)B_zZ}}{2e\gamma\beta B_z}$$

are the boundaries of the barrier (i.e. $U_e(x)=0$) and h is Planck's constant.

The transmission T gives us an estimate for electron disassociation from the ions. We look at various ion species in the AGS at various energy ranges to find the probability of an ion being stripped. The results are given by the solid lines in Figs. 3-4. Only in very extreme cases do we find any possibility of stripping. In general the effect is not important.

Energy Density

Alternatively, the ion can be modeled in a stable state within a volume V. The energy density felt by both electrons due to the nucleus can be expressed as

$$U_{ion} = 2 \frac{E_{BIND}}{V}$$

where 2 represents two electrons in the partially stripped ion. The energy density is negative, so that electrons are bounded. When the external field is applied to the partially stripped ion, the energy density may change sign causing the electron to become unstable. The energy density due to the external fields which can be expressed in the center of mass frame as

$$U_{\text{fields}} = \frac{1}{8\pi} \left(\left| E_{\text{CM}} \right|^2 + \left| B_{\text{CM}} \right|^2 \right) = \frac{1}{8\pi} \gamma^2 B_Z^2 (1 + \beta^2)$$

*Work performed under the auspices of the U.S. Department of Energy

BNL-41846

$$U_{\text{fields}} = \frac{1}{8\pi} \left(\left| E_{\text{CM}} \right|^2 + \left| B_{\text{CM}} \right|^2 \right) = \frac{1}{8\pi} \gamma^2 B_{\text{Z}}^2 (1 + \beta^2)$$

The total energy density becomes

$$U = U_{fields} + U_{ion} = \frac{1}{8\pi} \gamma^2 B_Z^2 (1 + \beta^2) + 2 \frac{E_{BIND}}{V}$$

The electron is stable as long as U<0 otherwise the electron may be stripped. We can define a critical volume such that U=0 as

$$V_{c} = -\frac{16\pi E_{BIND}}{\gamma^2 B_Z^2 (1 + \beta^2)}$$

An electron found outside this volume is expected to be stripped. If this volume is assumed to be a sphere then the electron must reside within the following radius

$$r_{c} = \left[- \frac{12E_{BIND}}{\gamma^{2}B_{Z}^{2}(1 + \beta^{2})} \right]^{1/3}$$

for it to remain bounded.

We now find the probability of an electron to be outside this volume. This should reflect the probability that the electron can be stripped. Given the wave function, ψ , of the electron then

$$P = \int_{r>r_e} \psi^* \psi \, d\tau$$

The probability P can be estimated from the ground state wave function for the Hydrogen atom with a nucleus of Z protons. This gives:

P =
$$\left[1 + 2 \frac{r_c \left(Z - \frac{5}{16}\right)}{a_o} + 2 \left(\frac{r_c \left(Z - \frac{5}{16}\right)}{a_o}\right)^2\right] e^{-2\left(Z - \frac{5}{16}\right)r_c/a_o}$$

where a_0 is the Bohr radius of the Hydrogen atom.

The results from this probability are also shown in Figs. 3-4 along with the transmission derived in Section 2. The probability found by this method is exceedingly small and thus shows no effect. In comparing the two methods, the results disagree in quantitatively but reach the same conclusion that the probability of electron disassociation is exceedingly small in the AGS. The differences between the methods can come in because of the different assumptions used in both models, such as, the choice of the shape of the volume (and the actual physical behavior of the electrons in this volume) and some non-relativistic approximations.

Life-time Estimation

To calculate the life time, one should solve the eigenvalue of the electron in the complex energy formulation. Since the probability is relatively small, the stripping rate, λ , can be approximated by

 $\lambda = f\mathbf{P}$

where f is the frequency of the electron oscillation and P is the penetrability discussed in Sections 2 and 3.

To estimate f, we use the result that the kinetic energy is equal to half of the potential energy,

$$\upsilon = \frac{e \ Z_{eff}}{\sqrt{\mu a_o}}$$

Whence, the time required for the electron to traverse a distance of the Bohr radius for K shell electron is

$$\tau = \frac{4 a_o / Z_{eff}}{\upsilon} = \frac{4 a_o \sqrt{\mu a_o}}{e Z_{eff}^2}$$

The frequency then becomes

$$f = \frac{e Z_{eff}^2}{4 a_o \sqrt{\mu a_o}} = 1.0 \times 10^{16} Z_{eff}^2 \text{ (sec}^{-1)}$$

Multiplying f and P (see Fig. 4) together for Z = 79, we obtain the electron disassociation rate to be effectively zero. The effect can be important only when the energy and magnetic fields are large, such as $\gamma B \ge 10^7$ Tesla (see Fig. 4), where the stripping rate may become sizable. Some ions generated in the supernova explosion may encounter conditions where the stripping is important in the astronomical events.

Conclusion

We have studied the possibility of electron disassociation by the dipole guide field acting on partially stripped ion beams. We found that the electron disassociation probability is very small for ions with tightly bound electrons. The electrons bounded in the K shell, experiences an electric field is $2.7 Z_{eff}^3 \times 10^{11} V/m$. The corresponding strength the static magnetic field is $3 \times 10^8 \gamma B_Z[T] V/m$. Thus the effect of the electron disassociation is small except for loosely bounded electrons, such as H, or extraordinarily large γB_7 .

References

- M. Rhoades-Brown, "Heavy Ion Injection Scheme for RHIC", these proceedings.
- [2] Condon and G. H. Shortly, <u>The Theory of Atomic Spectra</u>, 4'th ed. (Cambridge University Press, 1957) ss, 1957).
- [3] A. Messiah, <u>Quantum Mechanics</u>, (John Wiley & Sons, Inc., 1958).
- [4] J. D. Jackson, <u>Classical Electrodynamics</u>, 2nd ed. (John Wiley & Sons, Inc., 1975) c., 1975).
- [5] R. M. Eisberg, <u>Fundumentals of Modern Physics</u>, (John Wiley & Sons, Inc., 1961) c., 1961).

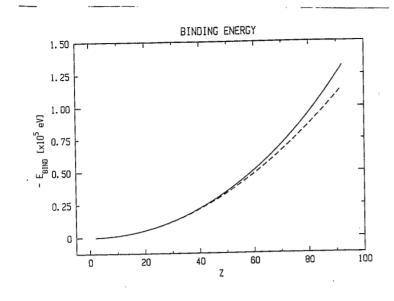


Fig. 1. E_{BIND} versus Z. The solid line is from the Dirac equation while the dashed line is from the Schrödinger equation.

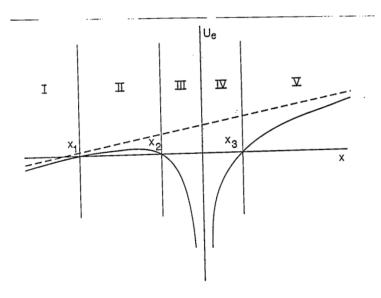


Fig. 2. The potential energy seen by an electron.

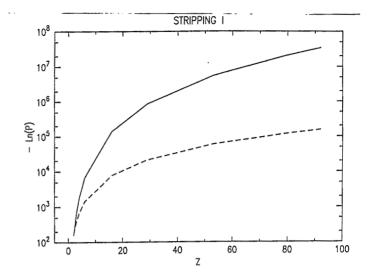


Fig. 3. The logarithm of the probability versus Z. The solid line is from the barrier penetration method while the dashed line is from the energy density method.

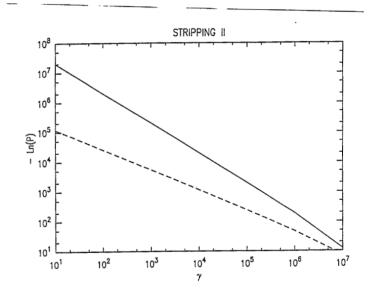


Fig. 4. The logarithm of the probability versus γ . The solid line is from the barrier penetration method while the dashed line is from the energy density method.